SOLAR MODULE







ADVANCED PERC CELL TECHNOLOGY

Absorbing more light, High module efficiency Low breakage rate, Annual power degradation 0.7%



FAST & SAFE

Easy installation and handling Environmentally friendly

MODULE DURABILITY

5400 Pa snow load, 2400 Pa wind load Ideal for PV rooftops, ground mount, floating



THE #1 DOMESTIC PV MANUFACTURER IN VIETNAM

100% Automatic production line International quality PV technology



HIGH QUALITY FOR PROSPERITY

IREX Energy Joint Stock Company produces the #1 Vietnamese-Made Photovoltaic (PV) modules, internationally certified with excellent performance and flexible in customization per demand.

Going solar requires a long-term commitment. For this, all our solar modules are insured by MunichRe, world's best reinsurance provider. You can sit back, relax and enjoy the sunshine; as our company and warranty partner will always be with you in 25 years!

With **the finest price and customer service** can only be found at IREX Joint Stock Company, we look forward to working with you soon!

IREX ENERGY JOINT STOCK COMPANY

Head Office: No. 47, Le Van Thinh Street, Quarter 5, Binh Trung Dong Ward, District 2, HCMC, Vietnam Factory Address: Road No. 1A, Phu My 1 Industrial Zone, Tan Phuce Ward, Phu My Town, Ba Ria – Vung Tau Province, Vietnam Tel: +84-28-7300-1559 | Email: info@irex.vn | Website: www.irex.vn Fax HCMC: +84-28-7300-6760 | Fax IREX Factory: +84-254-2923-59



PERFORMANCE FIGURES IN % 100% 97.0% ADDITIONAL LINEAR WARRANTY VALUE FROM IREX ENERGY JSC. 95% 90% 85% 80.0% 80% 0% 25 YEAR 0 1 5 10 15 20 Industry standard IREX Energy JSC.

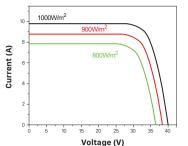
CERTIFICATES

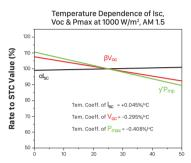


IEC 61215: Terrestrial photovoltaic (PV) modules – Design qualification and type approval IEC 61730: Photovoltaic (PV) module safety qualification UL 1703, ULC/ORD-C1703:2018: Standard for Flat-Plate Photovoltaic Modules and Panels IEC 61701: Salt mist corrosion testing of PV Modules IEC 62716: Photovoltaic modules – Ammonia corrosion testing ISO 9001:2015: Quality Management System ISO 14001:2015: Environmental Management System

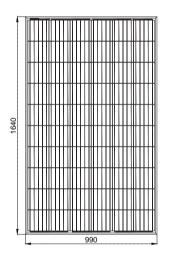
PERFORMANCE

Electrical Performance at 25°C, AM 1.5









MECHANICAL CHARACTERISTICS

Cell Type
Front Cover
Back Cover
Frame
Junction Box
Dimension
Output Cable
Weight
Connector

PACKING INFORMATION

Container	20' GP	40' GP	40' HG
Pallets per Container	12	28	28
Pieces per Container	360	840	896

IRP60S-290 **ELECTRICAL CHARACTERISTICS STC**

Maximum Power (Pmax)	290 W
Power Tolerance	0 ~ 3 %
Module Efficiency	17.86 %
Maximum Power Current (Imp)	9.09 A
Maximum Power Voltage (Vmp)	31.91 V
Short Circuit Current (Isc)	9.62 A
Open Circuit Voltage (Voc)	39.58 V
Module Fire Performance	Type 1 (UL 1703 or Class C (IEC 61730)
Values at Standard Test Conditions	

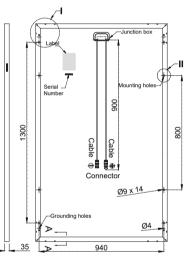
(STC: AM 1.5 Spectrum, Irradiance of 1000 W/m², Cell Temperature 25°C)

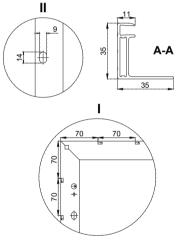
ELECTRICAL CHARACTERISTICS NMOT	RP60S-285
---------------------------------	-----------

Maximum Power (Pmax)	212 W
Maximum Power Current (Imp)	7.22 A
Maximum Power Voltage (Vmp)	29.37 V
Short Circuit Current (lsc)	7.72 A
Open Circuit Voltage (Voc)	36.58 V

Values at Nominal Module Operating Temperature

(NMOT: AM 1.5 Spectrum, Irradiance of 800 W/m², Ambient Temperature 20°C, Wind Speed 1 m/s)





Drawing Only for Reference

157 x 157 mm Polycrystalline, 60 (6 x 10) pcs in series 3.2 mm High Transmission, Low Iron, Tempered Glass with Anti-Reflective Coating Composite film Anodized Aluminum Alloy type 6063 - T5 (Silver/ Black) 3 bypass diodes, IP 68 rated in accordance with IEC 62790 1640 x 990 x 35 mm 4 mm^2 (IEC)/ 12 AWG (UL), 900 mm in accordance with IEC 62852 19 kg (approx) MC4 Compatible

OPERATING CONDITIONS

Operating Temperature Maximum System Voltage Maximum Series Fuse Rating NMOT **Application Class**

-40°C ~ +85°C 1500 VDC (IEC)/ 1500 VDC (UL) 20 A (IEC)/ 20 A (UL) 45°C ± 2°C Class A